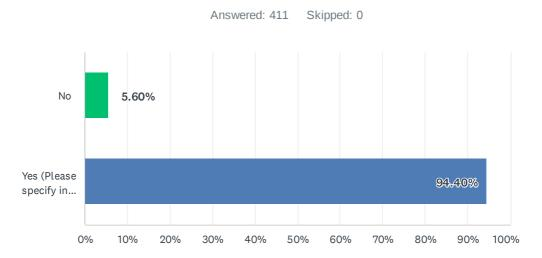
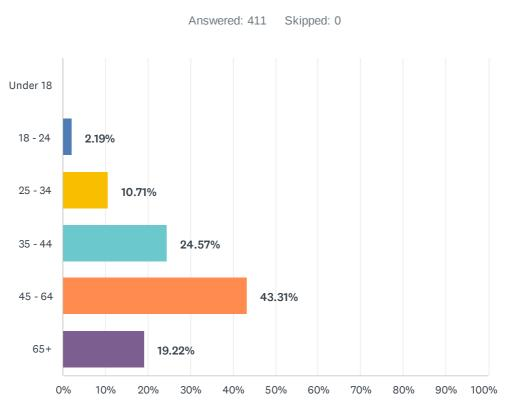
Q1 Are you a Caldicot resident? (This does not include Magor, Undy, Rogiet, Caerwent, Portskewett etc.)

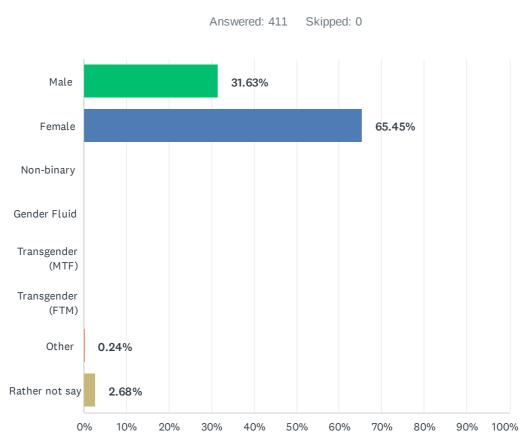


ANSWER CHOICES	RESPONSES	
No	5.60%	23
Yes (Please specify in years, how long you have lived in Caldicot for)	94.40%	388
TOTAL		411



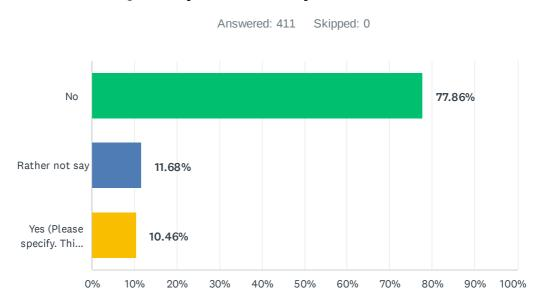
ANSWER CHOICES	RESPONSES
Under 18	0.00% 0
18 - 24	2.19% 9
25 - 34	10.71% 44
35 - 44	24.57% 101
45 - 64	43.31% 178
65+	19.22% 79
TOTAL	411

Q2 What is your age?



ANSWER CHOICES	RESPONSES
Male	31.63% 130
Female	65.45% 265
Non-binary	0.00%
Gender Fluid	0.00%
Transgender (MTF)	0.00%
Transgender (FTM)	0.00%
Other	0.24%
Rather not say	2.68% 11
TOTAL	411

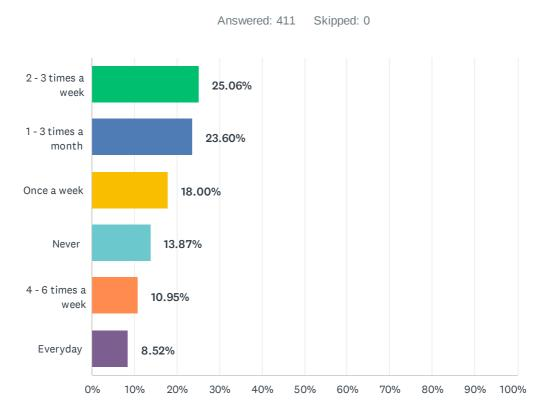
Q3 What is your gender?



ANSWER CHOICES	RESPONSE	S
No	77.86%	320
Rather not say	11.68%	48
Yes (Please specify. This will enable the Town Council to create an inclusive area for all)	10.46%	43
TOTAL		411

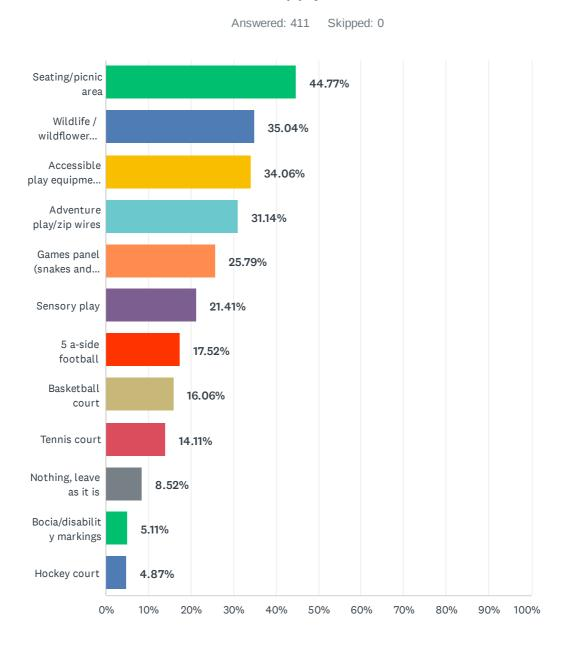
Q4 Do you have any health issues?

Q5 Over a month, how often do you use/visit the facilities at the King George V Playing Fields? (Playing fields, playground, bowls, football etc.) This also includes walking through the area.



ANSWER CHOICES	RESPONSES	
2 - 3 times a week	25.06%	103
1 - 3 times a month	23.60%	97
Once a week	18.00%	74
Never	13.87%	57
4 - 6 times a week	10.95%	45
Everyday	8.52%	35
TOTAL		411

Q6 What would you like the compound area to become? Select all that apply.

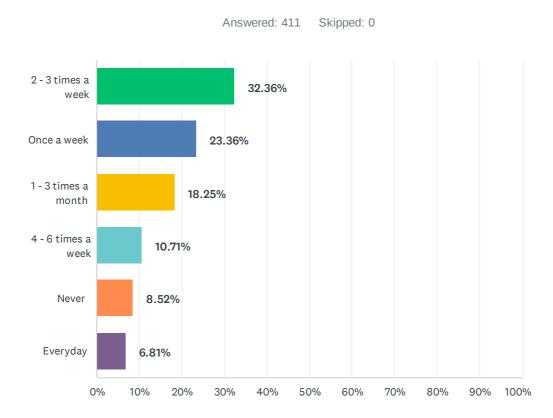


King George V Playing Fields

SurveyMonkey

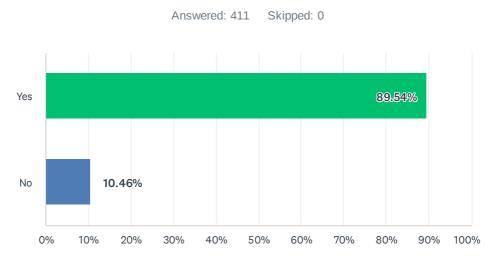
ANSWER CHOICES	RESPONSES	
Seating/picnic area	44.77%	184
Wildlife / wildflower garden with seating	35.04%	144
Accessible play equipment for all	34.06%	140
Adventure play/zip wires	31.14%	128
Games panel (snakes and ladders, giant chess, hopscotch etc.)	25.79%	106
Sensory play	21.41%	88
5 a-side football	17.52%	72
Basketball court	16.06%	66
Tennis court	14.11%	58
Nothing, leave as it is	8.52%	35
Bocia/disability markings	5.11%	21
Hockey court	4.87%	20
Total Respondents: 411		

Q7 Over a month, how often might you use the area if it was developed?



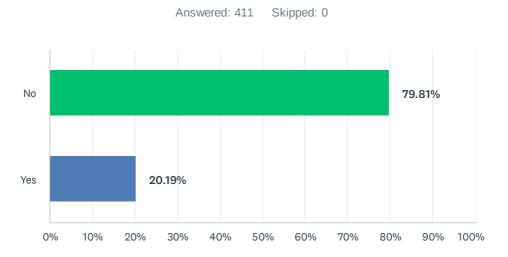
ANSWER CHOICES	RESPONSES
2 - 3 times a week	32.36% 133
Once a week	23.36% 96
1 - 3 times a month	18.25% 75
4 - 6 times a week	10.71% 44
Never	8.52% 35
Everyday	6.81% 28
TOTAL	411

Q8 Should Caldicot Town Council spend money on this?



ANSWER CHOICES	RESPONSES
Yes	89.54% 368
No	10.46% 43
TOTAL	411

Q9 Do you have any other comments, questions, or concerns?



ANSWER CHOICES	RESPONSES
No	79.81% 328
Yes	20.19% 83
TOTAL	411